

Commission Members:
Allen Poole, Chairman
Spencer R. Moore, Vice Chairman
J. Barry Schrenk
Kathy L. Watts
Dr. Malika Reed Wilkins

Georgia Driver's Education Commission

7 Martin Luther King Jr Drive • Suite 643 • Atlanta, Georgia 30334 Telephone: 404.656.2769 • Facsimile: 678.717.6023 www.gahighwaysafety.org/gdec/

PUBLIC NOTICE: GEORGIA DRIVER'S EDUCATION COMMISSION

The Georgia Driver's Education Commission will conduct its first quarter Commission meeting on Thursday, September, 20, 2023 at 2:00 p.m. The meeting will be held virtually. The public is welcome to attend. Meeting documents and public access information will be posted on https://www.gahighwaysafety.org/gdec-resources/ by 5:00 pm on September 19, 2023.

To join the meeting by virtually by video call: <a href="https://teams.microsoft.com/l/meetup-join/19%3ameeting_YjAzNzY5MmItNzI2Zi00NTVkLThkNjUtOWQ3MjgxZjc4MzAy%40thread.v2/0?context=%7b%22Tid%22%3a%22512da10d-071b-4b94-8abc-9ec4044d1516%22%2c%22Oid%22%3a%222aafc0e0-9d66-4388-930a-2b67e746ecc7%22%7d

To join the meeting by telephone: Dial (470)344-9228. Enter Meeting ID: 288 970 795#

Agenda

1	Call to Order	Allen Poole	
2	Roll Call	Josh Turner	
3	Adoption of Agenda	Allen Poole	Page 1
4	Approval of June 20, 2023 Meeting Minutes	Allen Poole	Page 2
5	Public Comments	Allen Poole	
6	Staff Report	Josh Turner	
	Scholarships Reports for July, August and		Page 10
	September		
	Scholarship Redemption Report		Page 13
	Customer Service Report		Page 13
	GDOT's Daily Fatality Report		Page 14
7	Consider Adoption of Fiscal Year 2023 Annual		Page 15
	Report		
8	Other New Business	Allen Poole	
9	Adjournment	Allen Poole	

Next Meeting: December 14, 2023.

MINUTES OF THE GEORGIA DRIVER'S EDUCATION COMMISSION

June 20, 2023

Georgia Governor's Office of Highway Safety *Meeting conducted virtually on Microsoft Teams.*

Chairman Allen Poole called the June 20, 2023, meeting of Georgia Driver's Education Commission meeting to order at 1:30 p.m. Those in attendance and constituting a quorum were as follows:

Board Members in Attendance	Board Members not in Attendance
Mr. Allen Poole, Chairman	Vice Chairman Spencer R. Moore
Ms. Laura Boalch	
Mr. J. Barry Schrenk	
Ms. Kathy Watts	
Dr. Malika Reed Wilkins	

Non-Members in Attendance were as follows:

Mr. Josh Turner, Georgia Department of Driver's Education Commission

Ms. Kischa Bell, Georgia Department of Driver's Education Commission

Ms. Pamela Farr, Georgia Department of Driver's Education Commission

Ms. Amy Radley, Georgia Attorney General's Office

Mr. Robert Hydrick, Governor's Office of Highway Safety

Opening Remarks:

Chairman Allen Poole welcomed everyone for attending today's board meeting. Mr. Josh Turner confirmed that a quorum was present.

Approval of Agenda

Chairman Poole presented the agenda. Mr. Barry Schrenk made a motion to approve the agenda. Chairman Poole seconded the motion. The motion passed unanimously.

Approval of March 21, 2023, Meeting Minutes

Mr. J. Barry Schrenk motioned to approve the March 21, 2023, minutes with the correction of scrivener's errors presented under the adjournment section of the minutes. Chairman Poole seconded the motion. There was no further discussion. The motion passed unanimously.

Public Comment

Chairman Poole offered a time for Public Comment. There was no response.

Staff Report

Chairman Pool recognize Mr. Turner to give the staff report. Mr. Josh Turner presented the Provider Scholarship Redemption Report for April, May, and June, which shows the number of scholarships each

provider has redeemed since the last board meeting, and the Customer Service and Daily Fatality Report. A copy of the reports are include in the these minutes. Mr. Turner explained that the increase in the June scholarship awards are due to the scholarships ending their 330 day life-cycle which enables the commission to reallocate unspent funds to new scholarships. Mr. Turner explained that his process is completed annually in June. stated there were some modifications to the June scholarship report. Scholarships ended their life cycle of 330 days, and our team was able to cancel scholarships that were previously awarded and not used.

Next, Mr. Turner reminded Commission members that they created an informal committee to review the criteria and address the concerns brought up during public comments. He stated that after a review of the bylaws and consulting with general counsel, these meetings, having three commission members present, would be public meetings in accordance with the Open Meeting Acts. Since that time, one of the Commission Members who wanted to participate in the committee has resigned from the Commission. Mr. Turner advised that proceeding with two commission members on the committee along with necessary staff from various agencies and departments, the committee could more efficiently work to bring proposals to the full Commission for consideration. Mr. Turner requested Ms. Amy Radley, Georgia Attorney General's Office, to help explain the public law guidelines. Ms. Radley advised that anytime there is a quorum, it is considered a public meeting. Therefore, you must follow the public meeting notice requirements. Without objection, the Commission agreed to proceed with Mr. Schrenk and Ms. Kathy Watts representing the Commission on the informal committee.

Chairman Poole made a motion to approve the staff report and committee. Ms. Kathy Watts seconded the motion. The motion passed unanimously.

Adoption of Fiscal Year 2024 Meeting Schedule

Mr. Poole presented Fiscal Year 2024 proposed meeting dates. Mr. Schrenk requested that the September meeting date be changed to September 13, 2023. There was no objections. The proposed meeting dates were First Quarter Meeting: September 13, 2023; Second Quarter Meeting: December 14, 2023; Third Quarter Meeting: March 19, 2024; and Fourth Quarter Meeting: June 11, 2024. All meeting times are at 1:30 pm unless otherwise posted.

Mr. Schrenk made a motion to accept the changes to the proposed Fiscal Year 2024 Meeting Schedule and approve the dates. Chairman Poole seconded the motion. The motion carried.

Consider Adoption of Amended Fiscal Year 2023 Budget and Fiscal Year 2024 Budget

Before presenting budgets, Chairman Poole asked Mr. Turner to explain the difference in the Software Support line item and the Software License line item. Mr. Turner explained that the Software License line item is for the license fees for staff and public users including scholarship applicants and providers, for the the Appian platform which is used for the scholarship program. Mr. Turner further explained that the Software support line item is for maintenance and support including data storage. Mr. Poole thanked Mr. Turner for clarifying. Mr. Turner proceeded with presenting the proposed budgets and notified that the Commission that although the appropriations bill passed by the General Assembly and signed by the Governor includes an appropriation of \$2.9 million for Fiscal Year 2024, the proposed Commission budget for Fiscal Year 2024 is \$1.5 million to more accurately reflect the \$1,427,347.36 collected year-to-date from surcharges on traffic citations which, by law, should be appropriation for the Commission and likely to be adjusted in the Amended Fiscal Year 2024 once passed in the next session of the General Assembly.

Chairman Poole thanked Mr. Turner for the thorough budget and the clarification on software line items. Mr. Turner added that the staff will be working closely with the software contract company to ensure that the Commission is prepared for a potential increase in volume of scholarship applications and award that is anticipated once the increase in funds arrives in Fiscal Year 2025 and beyond.

Chairman Poole asked Mr. Turner if he anticipated the administrative fee line item would increase in the coming years due to the increase in volume. Mr. Turner said he anticipates a small increase in the administrative fees, which are the fees paid to the Governor's Office of Highway Safety for various administrative tasks that are completed by the highway safety office on behalf of the Commission.

Further Mr. Poole asked about staffing needs and Mr. Turner stated that his budget proposal to the Commission for Fiscal Year 2025 will likely include a request for an additional staff person to assist with the anticipated increase in volume of scholarship applications, awards, and provider invoices.

There was no further discussion.

Mr. Schrenk made a motion to approve the Amended Fiscal Year 2023 and Fiscal Year 2024 budgets as presented. Ms. Watts seconded the motion. The motion passed unanimously. A copy of the proposed budgets are included in these minutes.

Other Business

There was no other business.

Adjournment

Dr. Malika Reed Wilkins made a motion to adjourn. Mr. Schrenk seconded the motion. The motion to adjourn passed unanimously.

Respectfully submitted,

Kischa Bell Operational Analyst Georgia Driver's Education Commission

6/20/2023 GDEC Meeting Minutes Attachment's – Staff Report



Georgia Driver's Education Grant Scholarship Program Monthly Scholarship Report

Month	April 2023
Total New Applicants This Month:	690
Tier 1 New Applicants This Month:	681
Tier 2 New Applicants This Month	9
Monthly Allocation:	385

Reconsideration Statistics		Approved	Denied	\$ Needed to Award Denied
Tier 1 Awaiting First Reconsideration:	0	0	0	
Tier 1 Awaiting Final Reconsideration	0	0	0	
Tier 2 Awaiting First Reconsideration:	610	0	610	\$305,000
Tier 2 Awaiting Final Reconsideration	384	376	8	\$ 4,000.00

New Applicants this Month Eligibile for First Reconsideration Next Month:	
Applicants Eligible for Final Reconsideration Next Month:	610

		Tier 1			Tier 2	
Congressional District	Denied Twice; Awaiting Final Consideration	Denied Once; Awaiting Second Consideration	Applied this Month & Approved This Month	Denied Twice; Awaiting Final Consideration	Denied Once; Awaiting Second Consideration	Applied this Month & Approved This Month
1	0	0	0	1	0	0
2	0	0	1	22	0	0
3	0	0	0	47	0	0
4	0	0	2	35	0	0
5	0	0	0	8	0	0
6	0	0	0	0	0	0
7	0	0	0	38	0	0
8	0	0	0	12	0	0
9	0	0	2	19	0	0
10	0	0	2	48	0	0
11	0	0	0	42	0	0
12	0	0	0	10	0	0
13	0	0	0	46	0	0
14	0	0	2	48	0	0
Total	0	0	9	376	0	0
Value of Awards	\$ -	\$ -	\$ 4,500.00	\$188,000.00	\$ -	\$ -

6/20/2023 GDEC Meeting Minutes Attachment's – Staff Report



Month	May 2023
Total New Applicants This Month:	594
Tier 1 New Applicants This Month:	590
Tier 2 New Applicants This Month	4
Monthly Allocation:	385

Reconsideration Statistics	Approved	Denied	\$ Needed to Award Denied	
Tier 1 Awaiting First Reconsideration:	0	0	0	
Tier 1 Awaiting Final Reconsideration	0	0	0	
Tier 2 Awaiting First Reconsideration:	680	0	680	\$340,000
Tier 2 Awaiting Final Reconsideration	609	381	228	\$ 114,000.00

New Applicants this Month Eligibile for First Reconsideration Next Month:	590
Applicants Eligible for Final Reconsideration Next Month:	228

	Tier 1			Tier 2		
Congressional District	Denied Twice; Awaiting Final Consideration	Denied Once; Awaiting Second Consideration	Applied this Month & Approved This Month	Denied Twice; Awaiting Final Consideration	Denied Once; Awaiting Second Consideration	Applied this Month & Approved This Month
1	0	0	0	18	0	0
2	0	0	1	30	0	0
3	0	0	0	30	0	0
4	0	0	0	30	0	0
5	0	0	0	20	0	0
6	0	0	0	17	0	0
7	0	0	0	30	0	0
8	0	0	0	26	0	0
9	0	0	2	30	0	0
10	0	0	0	30	0	0
11	0	0	1	30	0	0
12	0	0	0	30	0	0
13	0	0	0	30	0	0
14	0	0	0	30	0	0
Total	0	0	4	381	0	0
Value of Awards	\$ -	\$ -	\$ 2,000.00	\$190,500.00	\$ -	\$ -

6/20/2023 GDEC Meeting Minutes Attachment's – Staff Report



Month	June 2023
Total New Applicants This Month:	823
Tier 1 New Applicants This Month:	8
Tier 2 New Applicants This Month	589
Monthly Allocation:	1885

Reconsideration Statistics	Approved	Denied	\$ Needed to Award Denied	
Tier 1 Awaiting First Reconsideration:	0	0	0	
Tier 1 Awaiting Final Reconsideration	0	0	0	
Tier 2 Awaiting First Reconsideration:	589	589	0	\$ -
Tier 2 Awaiting Final Reconsideration	680	680	0	\$ -

New Applicants this Month Eligibile for First Reconsideration Next Month:	207
Applicants Eligible for Final Reconsideration Next Month:	0

		Tier 1		Tier 2			
Congressional District	Denied Twice; Awaiting Final Consideration	Denied Once; Awaiting Second Consideration	Applied this Month & Approved This Month	Denied Twice; Awaiting Final Consideration	Denied Once; Awaiting Second Consideration	Applied this Month & Approved This Month	
1	0	0	1	25	22	34	
2	0	0	3	51	34	48	
3	0	0	0	75	53	48	
4	0	0	0	39	32	39	
5	0	0	0	23	21	30	
6	0	0	0	26	20	26	
7	0	0	1	49	44	48	
8	0	0	0	52	26	48	
9	0	0	0	45	41	48	
10	0	0	1	47	43	47	
11	0	0	1	68	82	48	
12	0	0	0	33	45	48	
13	0	0	0	75	78	48	
14	0	0	1	72	48	48	
Total	0	0	8	680	589	608	
Value of Awards	\$ -	\$ -	\$ 4,000.00	\$340,000.00	\$294,500.00	\$ 304,000.00	

6/20/2023 GDEC Meeting Minutes Attachment's – Staff Report

Provider Scholarship Redemption Report between March 16, 2023 through June 14, 2023

Coholosobine 14, 202					
Provider Name	Scholarships		Provider Name	Scholarships	
	Redeemed			Redeemed	
A-1 Driving School, Inc.	198		Marietta City Board of Education	27	
West Metro Driving School	153		Albany Technical College	26	
Cartersville LLC					
Barber's Driving School, Inc.	109		Georgia Driving School, Inc.	24	
New London School of Driving Inc.	65		Ogeechee Technical College	24	
A+ Driving Services, Inc.	59		AA Academy of Action Driving School	22	
Advance Driving Academy	50		Brock's Driver Education School, Inc.	21	
!!01 Act Driving Schools, LLC	49		Kristin National, Inc.	19	
1st Stop Georgia Driving Academy	47		Nathan's Driving School, Inc.	12	
Augusta Technical College	46		Duluth DUI and Driving School	11	
Central Georgia Technical College	46		Oconee Fall Line Technical College	11	
Shead Capital Group, LLC	38		Southern Crescent Technical College	10	
Thumbs Up Driving Inc.	37		FB Driving, Inc.	9	
Wiregrass Georgia Technical College	37		Hugh Miller	9	
Collins Driving School	36		Columbus Technical College	8	
South Cherokee/Jasper Driver	35		Oconee County Board of Education	8	
Improvement Clinic Inc.			•		
Southeastern Regional Driving and Safety Academy Inc	34		White County Board of Education	8	
Georgia Northwestern Technical College	32		Atlanta Technical College	7	
North Georgia Technical College	32		O'keith Wallace	7	
Coastal Pines Technical College	31		Athens Technical College	6	
SGG Enterprises, Inc	31		Calhoun City BOE	4	
Pinnacle Pointe DUI & Driving Schools	30		Georgia Piedmont Technical College	4	
Savannah Technical College	30		South Georgia Technical College	4	
Southern Regional Technical College	29		Southeastern Technical College	4	
DriveSmart Systems, Inc.	28		Gordon County Board of Education	3	
Gwinnett County Board Of Education	27		Safe America Foundation, Inc.	2	
Hemisphere International Inc	27		West Georgia Technical College	2	
Lanier Technical College	27		Total	1655	

Customer Service Report for March, April, and May 2023

GDEC Provider Email Contacts	260		Individual Staff Email Contacts	4,265		
	395	Invoices Processed: 387 invoices totaling \$37		ng \$376,323.55		
GDEC Student/Parent Email Contacts	292		accounting for 854 students			

6/20/2023 GDEC Meeting Minutes Attachment's – Proposed Budgets

Amended Fiscal Year 2023 and Fiscal Year 2024 Budget Proposal

Budget Category	Cost Category		Fiscal Year 2023		Amended Fiscal Year 2023 Budget		Fiscal Year 024 Budget*
Computer Charges	Computer Charges	\$	2,000.00	\$	2,000.00	\$	2,000.00
Administrative Fees	Contractual Services	\$	67,000.00	\$	67,000.00	\$	67,000.00
Software Support (Scholarship							
Program IT Support)	Contractual Services	\$	75,000.00	\$	75,000.00	\$	75,000.00
Temporary Labor	Contractual Services	\$	32,000.00	\$	32,000.00	\$	32,000.00
Scholarships	Grants	\$	2,333,500.00	\$2	2,205,580.00	\$	904,881.00
Board Member Expenses	Per Diem	\$	2,000.00	\$	2,000.00	\$	2,000.00
Personnel Services	Personnel Services	\$	244,000.00	\$	244,000.00	\$	257,939.00
Board Meeting Expenses	Regular Operating	\$	500.00	\$	500.00	\$	500.00
Office Supplies	Regular Operating	\$	1,000.00	\$	1,000.00	\$	1,000.00
Printing	Regular Operating	\$	5,000.00	\$	5,000.00	\$	5,000.00
Shipping	Regular Operating	\$	500.00	\$	500.00	\$	500.00
Software License	Regular Operating	\$	81,000.00	\$	81,000.00	\$	82,680.00
Subscriptions, Memberships and							
Certifications	Regular Operating	\$	500.00	\$	500.00	\$	500.00
Rent	Rent	\$	10,000.00	\$	10,000.00	\$	10,000.00
Telecommunications	Telecommunciations	\$	39,000.00	\$	39,000.00	\$	39,000.00
Staff & Board Member Travel	Travel	\$	20,000.00	\$	20,000.00	\$	20,000.00
Total		\$	2,913,000.00	\$2	2,785,080.00	\$1	1,500,000.00

^{*}FY 2023 Collections as of 6/14/2023 was \$1,427,347.26. The FY 2024 budget appropriation as \$2,913,000; however, we anticipate a reduction in the Amended FY 2024 budget to reflect the actual FY 2023 collections.



Month	July 2023
Total New Applicants This Month:	781
Tier 1 New Applicants This Month:	6
Tier 2 New Applicants This Month	775
Monthly Allocation:	150

Reconsideration Statistics		Approved	Denied	\$ Needed to Award Denied
Tier 1 Awaiting First Reconsideration:	0	0	0	
Tier 1 Awaiting Final Reconsideration	0	0	0	
Tier 2 Awaiting First Reconsideration:	0	0	0	\$ -
Tier 2 Awaiting Final Reconsideration	207	144	63	\$ 31,500.00

New Applicants this Month Eligibile for First Reconsideration Next Month:	775
Applicants Eligible for Final Reconsideration Next Month:	0

		Tier 1		Tier 2			
Congressional District	Denied Twice; Awaiting Final Consideration	Denied Once; Awaiting Second Consideration	Applied this Month & Approved This Month	Denied Twice; Awaiting Final Consideration	Denied Once; Awaiting Second Consideration	Applied this Month & Approved This Month	
1	0	0	0	0	0	0	
2	0	0	1	0	2	0	
3	0	0	0	0	19	0	
4	0	0	1	0	0	0	
5	0	0	0	0	0	0	
6	0	0	1	0	0	0	
7	0	0	0	0	2	0	
8	0	0	1	0	8	0	
9	0	0	0	0	5	0	
10	0	0	0	0	23	0	
11	0	0	0	0	23	0	
12	0	0	2	0	15	0	
13	0	0	0	0	23	0	
14	0	0	0	0	24	0	
Total	0	0	6	0	144	0	
Value of Awards	\$ -	\$ -	\$ 3,000.00	\$ -	\$ 72,000.00	\$ -	



Month	August 2023
Total New Applicants This Month:	503
Tier 1 New Applicants This Month:	6
Tier 2 New Applicants This Month	497
Monthly Allocation:	150

Reconsideration Statistics		Approved	Denied	\$ Needed to Award Denied
Tier 1 Awaiting First Reconsideration:	0	0	0	
Tier 1 Awaiting Final Reconsideration	0	0	0	
Tier 2 Awaiting First Reconsideration:	775	81	694	\$ 347,000.00
Tier 2 Awaiting Final Reconsideration	63	63	0	\$ -

New Applicants this Month Eligibile for First Reconsideration Next Month:	497
Applicants Eligible for Final Reconsideration Next Month:	694

		Tier 1		Tier 2			
Congressional District	Denied Twice; Awaiting Final Consideration	Denied Once; Awaiting Second Consideration	Applied this Month & Approved This Month	Denied Twice; Awaiting Final Consideration	Denied Once; Awaiting Second Consideration	Applied this Month & Approved This Month	
1	0	0	0	0	6	0	
2	0	0	0	0	6	0	
3	0	0	0	0	6	0	
4	0	0	1	0	5	0	
5	0	0	0	0	6	0	
6	0	0	0	0	6	0	
7	0	0	1	0	6	0	
8	0	0	1	0	6	0	
9	0	0	0	0	6	0	
10	0	0	1	6	6	0	
11	0	0	0	15	6	0	
12	0	0	1	0	5	0	
13	0	0	1	13	6	0	
14	0	0	0	29	5	0	
Total	0	0	6	63	81	0	
Value of Awards	\$ -	\$ -	\$ 3,000.00	\$ 31,500.00	\$ 40,500.00	\$ -	



Month	September 2023
Total New Applicants This Month:	526
Tier 1 New Applicants This Month:	521
Tier 2 New Applicants This Month	5
Monthly Allocation:	150

Reconsideration Statistics		Approved	Denied	\$ Needed to Award Denied
Tier 1 Awaiting First Reconsideration:	0	0	0	
Tier 1 Awaiting Final Reconsideration	0	0	0	
Tier 2 Awaiting First Reconsideration:	497	0	497	\$ 248,500.00
Tier 2 Awaiting Final Reconsideration	692	145	547	\$ 273,500.00

New Applicants this Month Eligibile for First Reconsideration Next Month:	497
Applicants Eligible for Final Reconsideration Next Month:	694

		Tier 1		Tier 2			
Congressional District	Denied Twice; Awaiting Final Consideration	Denied Once; Awaiting Second Consideration	Applied this Month & Approved This Month	Nonth & Awaiting Final Consideration		Applied this Month & Approved This Month	
1	0	0	0	0	0	0	
2	0	0	1	0	2	0	
3	0	0	0	0	19	0	
4	0	0	1	0	0	0	
5	0	0	0	0	0	0	
6	0	0	1	0	0	0	
7	0	0	0	0	2	0	
8	0	0	1	0	8	0	
9	0	0	0	0	5	0	
10	0	0	0	0	23	0	
11	0	0	0	0	23	0	
12	0	0	2	0	15	0	
13	0	0	0	0	23	0	
14	0	0	0	0	24	0	
Total	0	0	6	0	144	0	
Value of Awards	\$ -	\$ -	\$ 3,000.00	\$ -	\$ 72,000.00	\$ -	

Provider Scholarship Redemption Report between June 15, 2023 through September 15, 2023

Provider Name	Scholarships Redeemed	Provider Name	Scholarships Redeemed
A-1 Driving School, Inc.	151	West Georgia Technical College	12
West Metro Driving School	61	DriveSmart Georgia	11
Barber's Driving School, Inc.	39	Taggart's Driving School	10
New London School of Driving Inc.	29	AA Academy of Action Driving School	8
Savannah Technical College	28	Atlanta Technical College	8
The Wiser Driver	26	Just Driver Training	8
A+ Driving Services, Inc.	25	Gwinnett County Board Of Education	7
North Georgia Technical College	25	Lanier Technical College	7
1 Act Driving Schools	24	Oconee Fall Line Technical College	7
Kennesaw Driving School	24	Southeastern Technical College	7
South Cherokee/Jasper Driver Improvement Clinic Inc.	24	Collins Driving School	6
Advance Driving Academy	23	Ogeechee Technical College	6
Augusta Technical College	22	Wiregrass Georgia Technical College	6
Central Georgia Technical College	21	Coastal Pines Technical College	5
Brock's Driver Education School, Inc.	20	Nathan's Driving School, Inc.	5
Georgia Northwestern Technical College	19	Columbus Technical College	4
Georgia Driving School, Inc.	18	Southern Defensive Driving School	4
A Driving Advantage	17	Athens Technical College	3
Southeastern Regional Driving and Safety Academy Inc	16	FB Driving, Inc.	3
Georgia Piedmont Technical College	14	Gordon County Board of Education	2
Marietta City Board of Education	14	Oconee County Board of Education	2
Southern Regional Technical College	14	1EZ DUI School	2
1st Stop Georgia Driving Academy	12	Albany Technical College	1
Pinnacle Pointe DUI & Driving Schools	12	Duluth DUI and Driving School	1
Southern Crescent Technical College	12	South Georgia Technical College	1
		Total	826

Customer Service Report fo June, July, and August 2023

GDEC Provider Email Contacts	214	Individual Staff Email Contacts	4,581		
	422	Invoices Processed: 518 invoices totaling \$587,532.56			
GDEC Student/Parent Email Contacts	423	accounting for 1,314 students			



Georgia Traffic Deaths - Yearly Total and Comparison GDOT Office of Traffic Operations Fatalities as of 09/20/2023

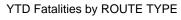
ROUTE TYPE

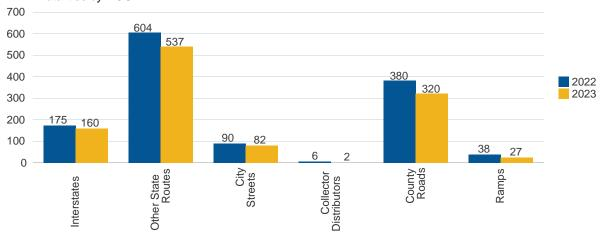
ROUTETIFE								
Fatality Details	TOTAL		ANNUAL		YEAR TO DATE		YTD CHANGE	
Fatality Type	2021	2022	Difference	Percent	2022	2023	Difference	Percent
Interstates	256	235	-21	-8	175	160	-15	-9
Collector Distributors	8	8	0	0	6	2	-4	-67
Ramps	25	50	25	100	38	27	-11	-29
Other State Routes	937	894	-43	-5	604	537	-67	-11
County Roads	469	515	46	10	380	320	-60	-16
City Streets	133	119	-14	-11	90	82	-8	-9
Grand Total	1828	1821	-7	-0	1293	1128	-165	-13

YTD Fatalities by EMPHASIS TYPE

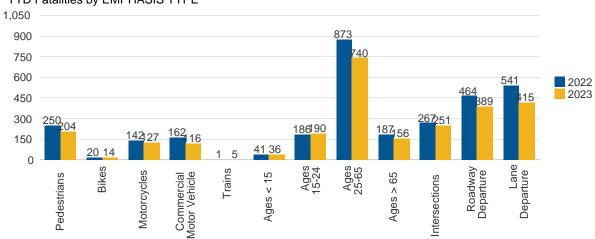
Fatality Details	TO	ΓAL	ANNU	JAL	YEAR TO DATE		YTD CHANGE	
Fatality Type	2021	2022	Difference	Percent	2022	2023	Difference	Percent
Pedestrians	319	343	24	8	250	204	-46	-18
Bikes	14	33	19	136	20	14	-6	-30
Motorcycles	184	200	16	9	142	127	-15	-11
Commercial Motor Vehicle	208	217	9	4	162	116	-46	-28
Trains		2			1	5	4	400
Ages < 15	54	57	3	6	41	36	-5	-12
Ages 15-24	309	273	-36	-12	187	190	3	2
Ages 25-65	1174	1212	38	3	876	740	-136	-16
Ages > 65	278	272	-6	-2	187	156	-31	-17
Intersections	309	369	60	19	268	251	-17	-6
Roadway Departure	733	651	-82	-11	466	389	-77	-17
Lane Departure	1022	710	-312	-31	541	415	-126	-23
Seat Belt (No/Unknown)	768	771	3	0	543	490	-53	-10

Note: Any single fatality may fall into one or more Emphasis Types.

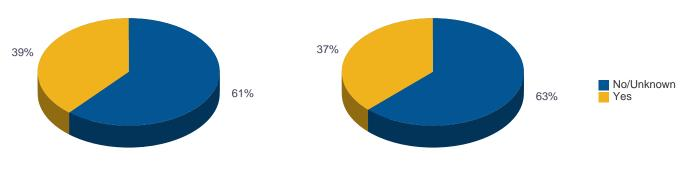




YTD Fatalities by EMPHASIS TYPE



YTD Seat Belt Fatalities



2022 2023



ANNUAL REPORT



GEORGIA DRIVER'S EDUCATION COMMISSION

WWW.GAHIGHWAYSAFETY.ORG/GDEC 7 MARTIN LUTHER KING JR. DRIVE SUITE 643 404-656-2769

GDEC

Georgia Driver's Education Commission

In accordance with O.C.G.A. § 15-21-181(b), the Georgia Driver's Education Commission (GDEC) submits this report to the Governor, the President of the Senate, the Speaker of the House, and the committee chairpersons for the standing committees in the Senate and House of Representatives that are assigned issues related to motor vehicles. This report contains data regarding funds collected from the additional penalty imposed on traffic citations for driver's education for the previous three fiscal years, the amount of such funds appropriated to the commission for each corresponding year, and the manner and purposes for which such funds have been expended.



MISSION STATEMENT

The mission of the Georgia
Driver's Education
Commission is to maximize
participation in driver's
education and training to
reduce motor vehicle
crashes by making driver's
training accessible and
affordable to all
Georgians.



Contents

Commission Composition	1
Problem Identification	2
Young Driver Licensing	3
Commission History	5
Fiscal Year 2022 Activities	8
Funding History	12

Commission Composition

Pursuant to O.C.G.A § 15-21-173, the Georgia Driver's Education Commission consists of eight (8) members who can serve four-year terms. The State Board of Education shall appoint one member of the commission and the Department of Driver Services shall appoint two members of the commission. The director of the Governor's Office of Highway Safety shall appoint one member of the commission. The remaining four members of the commission shall be appointed by the Governor, two of whom shall be public school driver's education providers, and the other two shall be private driver's education providers. The Governor shall designate a chairperson of the commission from among the appointed members.



Allen Poole, Chairman
Director
Governor's Office of Highway
Safety
Appointed by the Governor's
Office of Highway Safety



Kathy L WattsOwner, New London School of Driving
Represents a Private Driver's
Education Provider



Spencer R. Moore,
Vice Chairman
Commissioner
Department of Driver Services
Appointed by the Department of
Driver Services



J. Barry SchrenkOwner, Taggart's Driving School
Represents a Private Driver's
Education Provider



Malika Reed Wilkins
Sr. Principal, Transportation
Marketing Manager
Atlanta Regional Commission
Appointed by the Department of
Driver Services

Two (2) vacancies appointed by the Governor representing a Public Driver's Education Provider

One (1) vacancy appointed by the State Board of Education

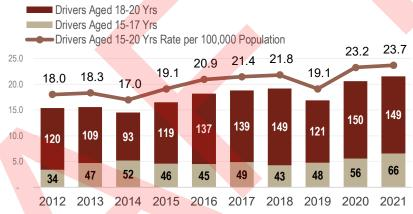
Problem Identification

According to the Georgia Young Adult Drivers Traffic Safety Facts¹, there were 215 young drivers (15-to-20 years of age) involved in fatal crashes on Georgia roadways in 2021. This is a 4% increase (9 more young drivers) since the previous year. During this same period, the rate of young drivers involved in fatal crashes per 100,000 population also increased by 2% (from 23.2 to 23.7). This does <u>not</u> imply that young drivers caused the crash either by their actions or failure to act.

In 2021, young drivers represented 8% of all drivers involved in fatal crashes – a slight increase in comparison to previous years. Over the past decade, most young drivers involved in fatal crashes were 18-to-20 years of age (Figure 1). In 2021, 69% of all young drivers involved in fatal crashes were in the 18-to-20 age group.

According to the Centers for Disease Control and Prevention², teens are at a higher risk of being in a motor vehicle crash compared to any other age group. In 2021:

Figure 1. Number of Young Drivers (15-to-17 and 18-to-20 Years) Involved in Fatal Crashes



Source: Fatality Analysis Reporting System (FARS) 2012-2021

- 283.7 out of every 100,000 crashes involving drivers ages 15-to-20 were fatal
- 33.9 out of every 100,000 licensed drivers ages 15-to-20 were involved in a fatal crash
- 23.7 out of every 100,000 Georgia residents ages 15-to-20 were involved in a fatal crash

In 2021, there were 75,774 crashes that involved young drivers in Georgia—86% of all crashes involved other vehicles (multi-vehicle crashes), and 14% were single-vehicle crashes. The most common harmful event in single-vehicle crashes was a confirmed inattentive driver (distraction). In 2021, 27% of all young drivers involved in a traffic crash were confirmed or suspected of distracted driving. The top contributing factors among young drivers and other drivers involved in multi-vehicle crashes were following too closely and failure to yield. Crashes caused by these top contributing factors can often be avoided with the proper training.

Fortunately, teen and young driver motor vehicle crashes, injuries, and fatalities are preventable, and there are proven strategies that can improve the safety of young drivers on the road through effective driver's education. While our highway safety partners across Georgia will focus on other techniques to reduce injuries and fatalities on our highways, fostering and facilitating strong driver's education remains a paramount and effective component in the fight to reduce crash injuries and fatalities among young Georgia drivers.

¹ Georgia Crash Outcomes Data Evaluation System. (2023, August). Young Adult Drivers: 2021 data. (Georgia Traffic Safety Facts). Atlanta, GA: Governor's Office of Highway Safety.

² "Teen Drivers: Get the Facts." Centers for Disease Control and Prevention, Centers for Disease Control and Prevention, 30 Oct. 2019, www.cdc.gov/motorvehiclesafety/teen_drivers/teendrivers_factsheet.html.

Young Driver Licensing

The Teenage and Adult Driver Responsibility Act (TADRA) was enacted on July 1, 1997. TADRA established a Graduated Driver's License program for young drivers ages 15-to-18 in Georgia. The law significantly changed how young motorists earn and maintain their driving privileges (Class D Provisional License).

The methods available to young drivers to obtain their license includes a combination of 30-hour course with instructors, behind-the-wheel training, supervised driving, and the use of the Parent-Teen Driving Guide. These methods are designed to gradually introduce young drivers to Georgia roadways and reduce high-risk driving situations. Young drivers can obtain their licenses using any of the four methods described below.

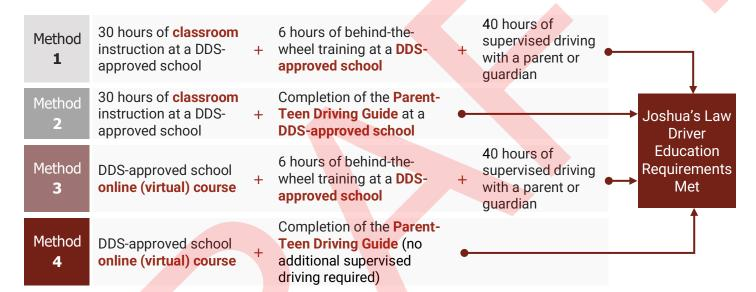


Figure 2 shows how young drivers obtained a Provisional License (Class D) across the various methods in FY2022. Despite, the public health responses to the COVID-19 pandemic, the distribution remained nearly the same as in previous fiscal years.

- 11.0 out of every 20 young drivers (55%) used Method 4
- 6.8 out of every 20 young drivers (34%) used Method 1
- 1.4 out of every 20 young drivers (7%) used Method 3
- 0.8 out of every 20 young drivers (4%) used Method 2

According to the Georgia Driver's Education Commission's research study of Joshua's Law, young drivers who use Method 1 to complete the GDL requirement demonstrated better and safer driver outcomes in comparison to other methods. Method 1 young drivers had fewer crashes and crashes with serious injuries or fatalities compared to other young drivers who completed the GDL requirement using other methods.

Figure 2. FY2023 Class D Licenses Issued by GDL Method (July 2022- June 2023)

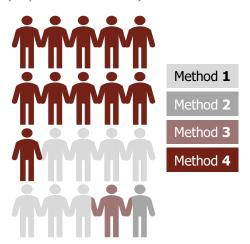


Figure 3 shows the percentage of young adults (15-to-20 years old) with an instructional permit, Class D provisional license, or Class C license by county. Young drivers generally obtain their licenses for the first time under a Graduated Driver Licensing program as they learn driving skills. In 2021:

- There were 8.0 million licensed drivers in Georgia, and young drivers (ages 15-to-20 years old) accounted for 7.9% (633,567) of all licensed drivers.
- Across the state, 70% of all youth (ages 15-to-20 years old) held either an instructional permit or driver's license.
- The percentage of young adults holding an instructional permit or driver's license in rural counties (76 percent) was higher than young adults in the Atlanta region or other urban counties³ (68% in both regions).

Figure 4 compares the types of licensing obtained across various age groups between FY2022 and FY2023. Between FY2022 and FY2023:

- The number of teens issued an instructional permit at age 15 increased by 3% (Figure 4a, circle icons).
- The number of teens issued a Class D license under the age of 17 years increased by 6% (Figure 4b, diamond icons).
- The number of teens (16-17 years) waiting until 18 to obtain a full license (Class C) decreased by 6% (Figure 4c, square icons).
- The number of teens issued a Class D license at the age of 17 years more than doubled (2.2 times) (Figure 4d, triangle icons).

Figure 3. Percent of Young Adults (Ages 15-to-20 Years) with an Instructional Permit, Class D Provisional License, or Class C License⁴ by County, 2021

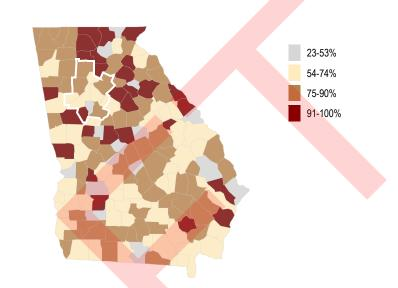
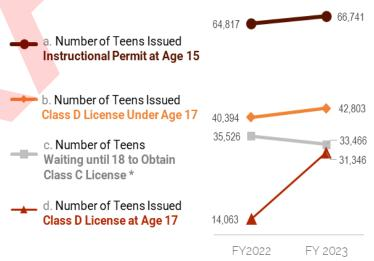


Figure 4. Young Driver Age by License Type (FY2022 - FY2023)



Note: Vertical axis is not drawn to scale

* Class C licenses are not required to complete driver's education

³ Rural counties are counties that have a residential population less than 50,000 persons. This is different than roadway classifications where urban road systems can be located in urban clusters (or metropolitan areas) of at least 2,500 persons within the rural counties.

⁴ Source: Drivers licenses information obtained from the Department of Driver Service (Dec 2019); Estimated young adult population obtained from Georgia's Online Analytical Statistical Information System (OASIS)

Commission History

The timeline below describes the key historical milestones and events since the creation of the Georgia Driver's Education Commission (GDEC) in 2005.

- JOSHUA'S LAW CREATES GDEC (2005) Senate Bill 225 (2005), known as Joshua's Law, created the Georgia Driver's Education Commission (GDEC) for the purpose of recommending to the Governor and General Assembly changes in state programs, statutes, policies, budgets and standards relating to the provision of driver's education and training. Since its inception, the GDEC has worked to identify options for teen drivers to satisfy the driver's education requirements mandated by state law for young Georgians. Joshua's Law created a surcharge on all traffic citations in Georgia (originally 5% in 2005, then 1.5% in 2013, and zero percent effective July 1, 20223), to establish funding to support driver's education programs throughout Georgia.
- GOHS FACILITATES ALLOCATION OF GDEC FUNDS (2007) In April of 2007, through an agreement between the Georgia Department of Driver Services and the Governor's Office of Highway Safety (GOHS), GOHS facilitated the allocation of the GDEC funds by way of grant funding to support driver's education programs. During FY2007 through FY2010, 58 programs received grant funding to create or support existing driver's education programs at public schools and libraries.
- GDEC TEMPORARILY SUSPENDED (2011) In FY2011, the grant program was suspended due to a lack of budget appropriation during the economic recession. The surcharge on traffic citations continued to be collected and appropriated to the State's general fund.
- SENATE BILL 231 REDUCES SURCHARGE COLLECTION (2013) During the 2013 legislative session of the Georgia General Assembly, Senate Bill 231 extended the sunset of the GDEC until June 30, 2016, and reduced the amount of the surcharge collection from 5% to 1.5%.
- BUDGET APPROPRIATIONS RESUMED (2015) Budget appropriations resumed to the Commission in FY2015 and the Commission has since provided training to over 21,000 Georgia students. After budget appropriations resumed, the Commission continued support of existing driver's education programs at high schools and executed a contract with the Technical College System of Georgia to establish a scholarship program for driver's education.
- HB 806 ASSIGNS GDEC TO GOHS (2016) HB 806, during the 2016 legislative session, extended the sunset to June 30, 2019, and assigned the GDEC to the GOHS for administrative purposes.

- GDEC STARTS THE SCHOLARSHIP PROGRAM (2017) In FY2017, the Commission suspended the support of driver's education programs and launched the Georgia Driver's Education Commission Grant Scholarship Program in March of 2017. The program, open to the public (public high schools, technical colleges, universities, and other state-owned driver education programs) and privately owned entities (commercial, for-profit driving schools and non-profit organizations, and private schools), awards driver's education grant scholarships to students ages 15-to-17 years old who seek to complete a 36-hour driver's education program (also known as Method 1 that requires 30 hours of classroom instruction and 6 hours of behind the wheel instruction with an approved instructor). The Georgia Driver's Education Grant Scholarship Program was continued from FY2018 to FY2023 (using funds collected from surcharges applied before the discontinuation of the surcharge on citation effective July 1, 2022)
- CITATION SURCHARGE EXPIRED (2022) The additional penalty imposed on traffic citations expired on July 1, 2022, after HB 202, which would have increased the surcharge from 1.5% to 3% and eliminated the sunset provision, died after the legislation failed to be considered on the Senate Floor on Sine Die. Unless the surcharge is reinstated or other appropriations are provided, the grant scholarship program will be suspended in future fiscal years.
- CITATION SURCHARGE REINSTATED (2023) The additional penalty imposed on traffic citations, which expired on July 1, 2022, was reinstated with the passage of HB 242. The surcharge was reinstated at 3% and was effective for traffic citations issued on or after July 1, 2023. Funds collected in Fiscal Year 2024 will, subject to appropriations, be allocated to the Commission during the Fiscal Year 2025 budget on July 1, 2024.

GDEC SCHOLARSHIP PROGRAM SELECTION PROCESS

For scholarship applications submitted between July 1, 2022, and June 30, 2023, scholarships were awarded on a tiered priority system. The first priority (Tier 1) was given to grant scholarship applicants who are a child or dependent of a Georgia first responder disabled or killed in the line of duty or member of the United States military killed in action and to applicants in state custody under the care of the Georgia Department of Family and Children Services. Second priority (Tier 2) was given to scholarship applicants who demonstrated a need based on family income (financial need eligibility was based on 175% of Free And Reduced-Priced School Meal eligibility for Georgia). Third priority (Tier 3) was given to all applicants who did not meet the criteria set forth in Tier 1 and Tier 2 outlined above.

For monthly allocations of scholarships, all of the applicants in Tier 1 were awarded a grant scholarship before the second priority applicants, and all Tier 2 applicants were awarded before Tier 3 applicants were awarded. If more grant scholarship applications were submitted than grant scholarships available in each tier, grant scholarships were awarded using a computer-generated random selection method within each priority level. Grant scholarships were evenly distributed among Georgia's United States congressional districts to ensure that all Georgians were considered despite their geographical location.



Child or dependent of a Georgia first responder disabled or killed in the line of duty or member of the United States military killed in action and to applicants in state custody under the care of the Georgia Department of Family and Children Services.



Applicants who can demonstrate a need based on family income (175% of the Free and Reduced-Price Meal eligibility for the State of Georgia)



All other applicants who do not meet the criteria set forth in Tier 1 and Tier 2

As of July 1, 2022, the grant scholarship tier selection was altered.

PRIORITY TIERS

GDEC Scholarship
Program
Selection Process

Fiscal Year 2023 Activities

July 1, 2022 to June 30, 2023

SCHOLARSHIPS AWARDED

In FY2023, 9,125 applicants applied for the Georgia Driver's Education Grant Scholarship program, and the Commission awarded 6,279 driver's education scholarships — 6.8 out of every 10 applicants were awarded a scholarship. Compared to the previous fiscal year, the number of GDEC scholarships awarded increased by 33% and appropriated funding increased by 12% (approximately \$295,000 more than the FY2022 funding). Of the 6,279 scholarships awarded, 1,377 students forfeited their scholarships or chose not to complete driver's education through an authorized provider in the program. The remaining 4,902 students (78%) who redeemed their driver's education represent a value of \$2,194,281.99 paid in driver's education grant scholarships.



6.8 out of **10** applicants

were awarded a scholarship in FY2023 (6,279 out of 9,125 applicants)



Scholarships awarded through the GDEC Scholarship program



Student scholarship recipients compared to FY22



Students redeemed their scholarships at an authorized provider (4,902 out of 6,279 students)



Awarded in driver's education grant scholarships

CHALLENGES IN FY2023

GDEC Providers Continue to Address Backlog

In FY2023, GDEC providers continued to address the impacts of the COVID-19 public health emergency response. At the peak of the COVID response (FY2020-FY2021), most providers made significant changes to when and how the driver's education curriculum and training were delivered which often resulted in a backlog of students waiting to complete their training. With the support of the Commission (e.g., temporarily allowing student to request a 150-day extension (normally 60-day) to complete the driving course), GDEC providers made great stride is reducing their backlog.

In FY2023, the student extension period complete driving training returned to the 60-day period, and GDEC providers continued to address their backlog as a result of the COVID-19 response. The full impact of COVID-19 on the GDEC Driver's Education program cannot be determined at the time of this report.

Future Budgetary Concerns (Reduced Budget FY2024)

As a result of temporary suspension of surcharge on traffic citations between July 1, 2022 (when the GDEC legislation was not passed under HB 202) and July 1, 2023 (when the GDEC legislation was reinstated with HB 242), the amount of funding collected in FY2023 to support the GDEC program in FY2024 decreased significantly. The funding amount collected in FY2023 was nearly half (46%) of the amount collected in FY2022—a reduction of nearly \$1,290,000. This drastic reduction to the FY2024 budget will have great impact on the number of scholarships that can be rewarded—approximately 2,580-3,100 fewer scholarships that will be available in FY2024.⁵

GDEC AUTHORIZED PROVIDERS AND SCHOLARSHIPS REDEEMED

In FY2023, 55 authorized GDEC providers served 4,902 scholarship recipients⁶ across 139 locations. The total value of the scholarships redeemed in FY2023 valued \$2,194,281.99. The *median* cost per scholarship recipient across the GDEC authorized providers in FY2023 was \$400, with the average cost ranging from \$275 to \$500 per provider.

Table 1 below provides a listing of the driver's education providers participating in the program, with the number of training locations operated by each provider, the number of scholarships redeemed by each provider, the financial value of the scholarships redeemed, and the average cost per recipient for each FY2023 provider.

⁵ Calculations based on maximum scholarship award amount (\$500) and median cost per scholarship across the GDEC providers (\$400) FY2023.

⁶ The measures taken to prevent the spread of COVID-19 in Georgia resulted in an increase in requests for 60-day or 150-day extensions to complete their driver's training among the GDEC student scholarship recipients. In FY2023, GDEC providers continued to address the backlog of GDEC student drivers redeeming their scholarship awards at the driving schools.

Table 1. Number of Scholarships Redeemed, Value of Scholarships Redeemed, and Average Cost Per Recipient by Authorized GDEC Provider, FY2023

FY2023 Authorized GDEC Provider	Number of Locations	Number of Scholarships Redeemed	Value of Scholarships Redeemed	Average Cost Per Recipient
A-1 Driving School, Inc.	21	785	\$ 383,625	\$ 489
West Metro Driving School	2	427	\$ 211,365	\$ 495
Barber's Driving School, Inc.	1	333	\$ 157,680	\$ 474
New London School of Driving Inc.	1	226	\$ 111,870	\$ 495
A+ Driving Services, Inc.	6	164	\$ 81,180	\$ 495
Advance Driving Academy	1	146	\$ 62,850	\$ 430
South Cherokee/Jasper Driver Improvement Clinic Inc.	2	124	\$ 58,900	\$ 475
1st Stop Georgia Driving Academy	1	118	\$ 52,982	\$ 449
Kennesaw Driving School	2	107	\$ 52,965	\$ 495
The Wiser Driver	1	119	\$ 51,170	\$ 430
1 Act Driving Schools, LLC	1	93	\$ 44,947	\$ 483
Brock's Driver Education School, Inc.	1	87	\$ 43,500	\$ 500
A Driving Advantage	1	87	\$ 43,065	\$ 495
Taggart's Driving School	3	85	\$ 42,500	\$ 500
Augusta Technical College	1	110	\$ 41,850	\$ 380
Collins Driving School	1	81	\$ 40,500	\$ 500
Savannah Technical College	4	107	\$ 40,100	\$ 375
Central Georgia Technical College	2	105	\$ 38,275	\$ 365
DriveSmart Georgia	3	74	\$ 36,926	\$ 499
Gwinnett County Board Of Education	17	106	\$ 36,570	\$ 345
Southeastern Regional Driving and Safety Academy Inc	1	92	\$ 36,340	\$ 395
Georgia Driving School, Inc.	1	82	\$ 34,850	\$ 425
Marietta City Board of Education	1	70	\$ 34,370	\$ 491
Just Driver Training	1	60	\$ 30,000	\$ 500
North Georgia Techni <mark>cal C</mark> ollege	3	76	\$ 28,000	\$ 368
Georgia Northwestern Technical College	6	73	\$ 27,750	\$ 380
Pinnacle Pointe DUI & Driving Schools	1	81	\$ 26,565	\$ 328
Southern Regional Technical College	4	71	\$ 24,850	\$ 350
Wiregrass Georgia Technical College	4	70	\$ 24,500	\$ 350
AA Academy of Action Driving School	1	48	\$ 24,000	\$ 500
Coastal Pines Technical College	4	66	\$ 23,925	\$ 363

FY2023 Authorized GDEC Provider	Number of Locations	Number of Scholarships Redeemed	Value of Scholarships Redeemed	Average Cost Per Recipient
Lanier Technical College	5	60	\$ 22,700	\$ 378
Nathan's Driving School, Inc.	3	43	\$ 21,500	\$ 500
Albany Technical College	2	55	\$ 20,600	\$ 375
Ogeechee Technical College	2	55	\$ 19,900	\$ 362
Southern Crescent Technical College	4	44	\$ 16,500	\$ 375
Georgia Piedmont Technical College	1	33	\$ 12,250	\$ 371
Atlanta Technical College	1	33	\$ 12,150	\$ 368
Duluth DUI and Driving School	1	24	\$ 11,880	\$ 495
FB Driving, Inc.	1	27	\$ 11,475	\$ 425
1EZ DUI School, LLC	1	24	\$ 11,144	\$ 464
Oconee Fall Line Technical College	3	28	\$ 10,650	\$ 380
West Georgia Technical College	1	30	\$ 10,500	\$ 350
Athens Technical College	1	22	\$ 8,150	\$ 370
Safe America Foundation, Inc.	1	16	\$ 7,584	\$ 474
Oconee County Board of Education	1	18	\$ 7,200	\$ 400
South Georgia Technical College	2	20	\$ 7,175	\$ 359
Southeastern Technical College	2	19	\$ 6,925	\$ 364
Southern Defensive Driving School	1	16	\$ 6,320	\$ 395
Dickerson Driving School, Inc.	1	10	\$ 5,000	\$ 500
Columbus Technical College	1	13	\$ 4,550	\$ 350
Gordon County Board of Education	2	15	\$ 4,425	\$ 295
Classic VIP Driving School, LLC	1	8	\$ 3,200	\$ 400
Calhoun City Board of Education	1	9	\$ 2,610	\$ 290
White County Board of Education	1	7	\$ 1,925	\$ 275
FY 2023 TOTAL	139	4,902	\$ 2,194,282	\$ 400 Median Avg. Cost

Funding History

According to O.C.G.A. § 15-21-181, it is the intent of the General Assembly that, subject to appropriation, an amount equal to such proceeds received from such fines in any fiscal year shall be made available during the following fiscal year to the Commission. In other words, the amount of funds collected in any fiscal year is appropriated to the Commission for the following fiscal year.

The GDEC legislation was not passed in the 2022 Georgia legislative session, and the surcharge on traffic citations was **not** collected for citations issued on or after July 1, 2022. In the 2023 legislative session, the surcharge was reinstated with the passage of HB 242 and was effective for traffic citations issued on or after July 1, 2023. As a result of this temporary suspension, the amount of funding collected in FY2023 decreased by nearly half compared to FY2022. In FY2023, the funding amount collected was \$1,495,070.98—a 46% decrease (\$1,290,000 less) compared to the \$2,785,079.85 collected in FY2022. This equates to approximately 2,580-3,100 fewer scholarships that will be available in FY2024.

Table 2 shows the funds collected and appropriated to the Commission from FY2019 to FY2023.

Table 2. Amounts of Funds Collected and Appropriated to the Commission by Fiscal Year

Fiscal Year	Amounts of Funds Collected	Amount of Funds Appropriated to the Commission
FY 2019	\$ 2,978,971.10	\$ 3,004,583.70
FY 2020	\$ 2,649,638.73	\$ 2,978,971.10
FY 2021	\$ 2,489,649.40	\$ 2,649,638.73
FY 2022	\$ 2,785,079.85	\$ 2,489,649.40
FY 2023	\$1,495,070.98	\$ 2,785,079.85

⁷ Calculations based on maximum scholarship award amount (\$500) and median cost per scholarship across the GDEC providers (\$400) FY2023.





Georgia Driver's Education Commission

7 Martin Luther King Jr. Drive, Suite 643 Atlanta, Georgia 30334 (404) 656-2769